

JD.com, Inc. Financial and Operational Highlights

May 2023

Disclaimer



The following document has been prepared by JD.com, Inc. ("JD" or the "Company") solely for informational purposes and should not be construed to be, directly or indirectly, in whole or in part, an offer to buy or sell and/or an invitation and/or a recommendation and/or a solicitation of an offer to buy or sell any security or instrument or to participate in any investment or trading strategy, nor shall any part of it form the basis of, or be relied on in connection with, any contract or investment decision in relation to any securities or otherwise.

This document does not contain all relevant information relating to the Company or its securities, particularly with respect to the risks and special considerations involved with an investment in the securities of the Company. Nothing contained in this document shall be relied upon as a promise or representation as to the past or future performance of the Company. Past performance does not guarantee or predict future performance.

You acknowledge that any assessment of the Company that may be made by you will be independent of this document and that you will be solely responsible for your own assessment of the market and the market position of the Company and that you will conduct your own analysis and be solely responsible for forming your own view of the potential future performance of the business of the Company.

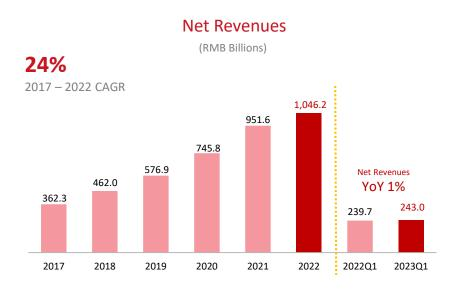
This document contains forward-looking statements. These statements are made under the "safe harbor" provisions of the U.S. Private Securities Litigation Reform Act of 1995. These forward-looking statements can be identified by terminology such as "will," "expects," "anticipates," "future," "intends," "plans," "believes," "estimates," "confident" and similar statements. Among other things, the business outlook and quotations from management in this document, as well as JD.com's strategic and operational plans, contain forward-looking statements. JD.com may also make written or oral forward-looking statements in its periodic reports to the U.S. Securities and Exchange Commission (the "SEC"), in announcements made on the website of The Stock Exchange of Hong Kong Limited (the "Hong Kong Stock Exchange"), in its annual report to shareholders, in press releases and other written materials and in oral statements made by its officers, directors or employees to third parties. Statements that are not historical facts, including statements about JD.com's beliefs and expectations, are forward-looking statements. Forward-looking statements involve inherent risks and uncertainties. A number of factors could cause actual results to differ materially from those contained in any forward-looking statement, including but not limited to the following: JD.com's growth strategies; its future business development, results of operations and financial condition; its ability to attract and retain new customers and to increase revenues generated from repeat customers; its expectations regarding demand for and market acceptance of its products and services; trends and competition in China's e-commerce market; changes in its revenues and certain cost or expense items; the expected growth of the Chinese e-commerce market; laws, regulations and governmental policies relating to the industries in which JD.com or its business partners operate; potential changes in laws. regulations and governmental policies or changes in the interpretation and implementation of laws, regulations and governmental policies that could adversely affect the industries in which JD.com or its business partners operate, including, among others, initiatives to enhance supervision of companies listed on an overseas exchange and tighten scrutiny over data privacy and data security; risks associated with JD.com's acquisitions, investments and alliances, including fluctuation in the market value of JD.com's investment portfolio; impact of the COVID-19 pandemic; natural disasters and geopolitical events; change in tax rates and financial risks; intensity of competition; and general market and economic conditions in China and globally. Further information regarding these and other risks is included in JD.com's filings with the SEC and the documents on the website of the Hong Kong Stock Exchange. All information provided herein is as of the date of this document, and JD.com undertakes no obligation to update any forward-looking statement, except as required under applicable law.

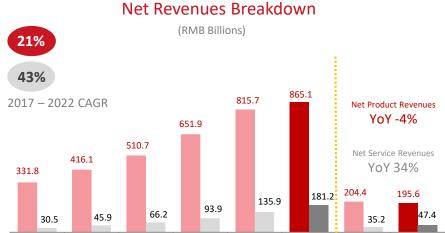
This document also contains non-GAAP financial measures, the document of which is not intended to be considered in isolation or as a substitute for the financial information prepared and presented in accordance with accounting principles generally accepted in the United States of America. In addition, the Company's calculation of these non-GAAP financial measures may be different from the calculation used by other companies, and therefore comparability may be limited. The reconciliation of those measures to the most comparable GAAP measures is contained within this document or available at our website http://ir.jd.com.

This document speaks as of March 31, 2023. Neither the delivery of this document nor any further discussions of the Company with any of the recipients shall, under any circumstances, create any implication that there has been no change in the affairs of the Company since that date.

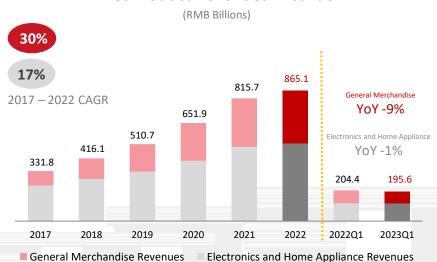
Solid Growth Momentum







Net Product Revenues Breakdown



Net Service Revenues Breakdown

2021

2022

■ Net Service Revenues

2022Q1

2023Q1

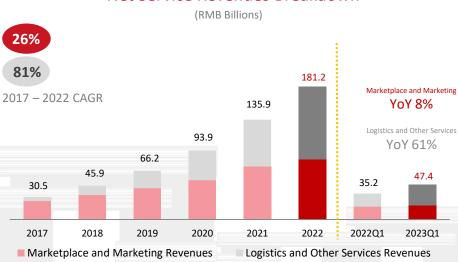
2020

2017

2018

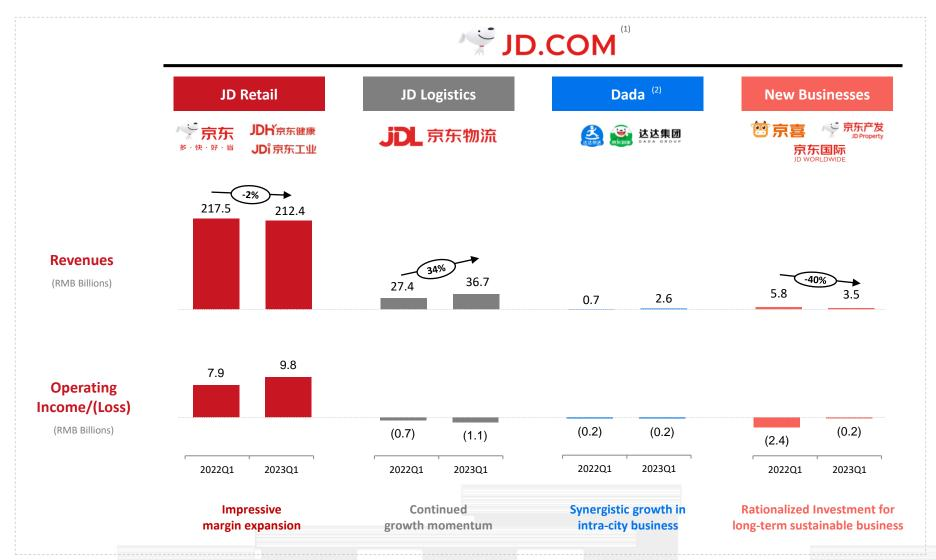
2019

■ Net Product Revenues



Diversified Businesses in a Wide Spectrum of Sectors



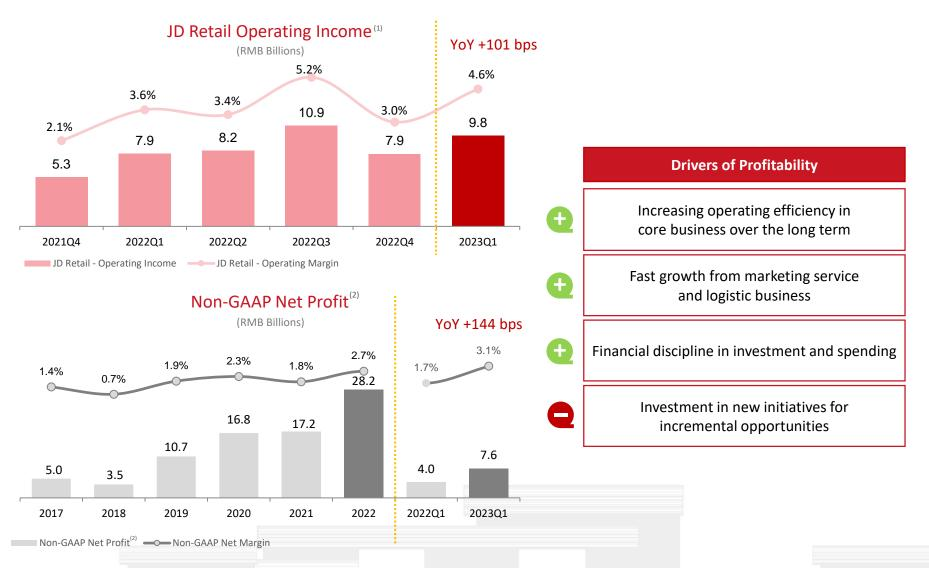


⁽¹⁾ The company reports four segments, JD Retail, JD Logistics, Dada and New businesses. JD Retail, including JD Health and JD Industrials, among other components, mainly engage in online retail, online marketplace and marketing services in China. JD Logistics includes both internal and external logistics businesses. Dada is a local on-demand delivery and retail platform in China. New businesses mainly include JD Property, Jingxi and overseas businesses.

⁽²⁾ The company consolidated Dada since February 28, 2022 and reported the results of Dada as a new standalone segment.

Resilient Core Profitability with the Benefits of Scale



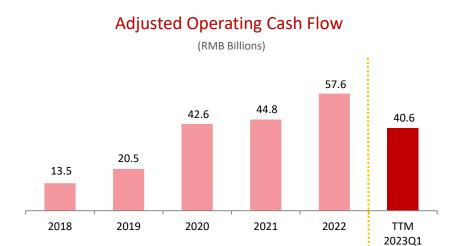


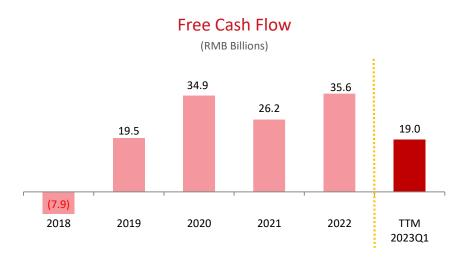
⁽¹⁾ JD Logistics and other subsidiaries within JD Group (including JD Retail), on an annual basis, engage an industry consultant or conduct researches on comparable companies to determine the applicable market rates for the services provided under the Supply Chain Solutions and Logistics Services Framework Agreement.

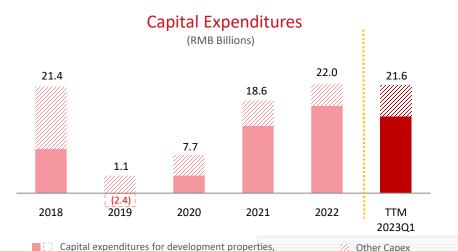
⁽²⁾ Non-GAAP net income attributable to the company's ordinary shareholders; refer to the company's guarterly results for Non-GAAP adjustments.

Robust Cash Flow Generation









net of related sales proceeds

Other Capex

Free Cash Flow Characteristics

- Outstanding cash conversion cycle results in operating cash flow greater than net profit
- Development properties as a long-term cash flow positive business
- Deferred payment of account payables results in the temporary decrease in operating cash flow

Unaudited Selected Financial Data



Unaudited Selected Financial Data (RMB Millions)	2022Q1	2022Q2	2022Q3	2022Q4	2023Q1
Net revenues	239,655	267,600	243,535	295,446	242,956
Non-GAAP operating expenses					
Cost of revenues	-206,178	-231,678	-207,299	-253,866	-206,901
Fulfillment	-15,186	-16,000	-13,990	-16,512	-15,067
Marketing	-8,338	-9,110	-7,210	-11,615	-7,651
Research and development	-3,932	-3,641	-3,617	-3,875	-3,763
General and administrative	-1,369	-1,418	-1,493	-2,326	-1,699
Non-GAAP income from operations (1)	4,652	5,753	9,926	7,252	7,875
Non-GAAP net income attributable to the company's ordinary shareholders (1)	4,032	6,489	10,040	7,659	7,591
Non-GAAP operating margin (1)	1.9%	2.1%	4.1%	2.5%	3.2%
GAAP operating margin	1.0%	1.4%	3.6%	1.6%	2.6%
Non-GAAP net margin (1)	1.7%	2.4%	4.1%	2.6%	3.1%
GAAP net margin	-1.2%	1.6%	2.4%	1.0%	2.6%

⁽¹⁾ Refer to public disclosures for Non-GAAP adjustment items.

Supplemental Financial Information and Business Metrics 宗东



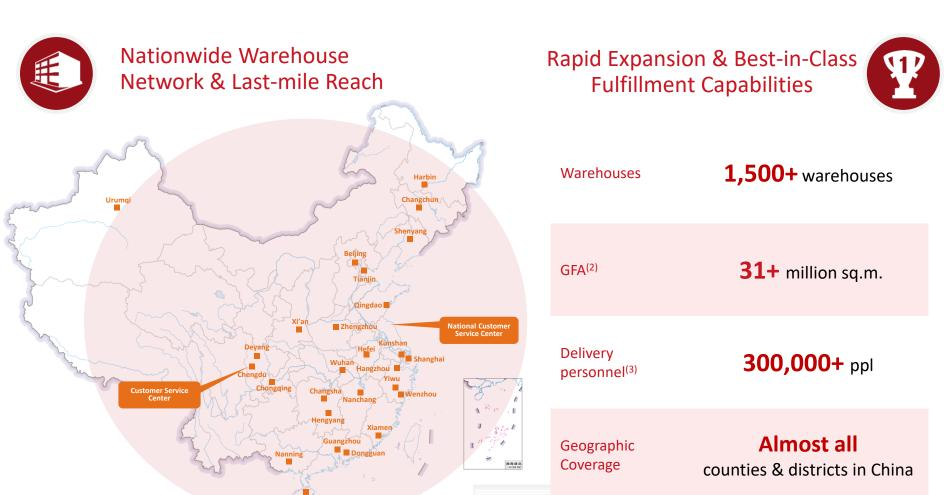
Supplemental Information	2022Q1	2022Q2	2022Q3	2022Q4	2023Q1
Inventory turnover days (1) – TTM	30.2	31.5	31.7	33.2	32.4
Accounts payable turnover days (1) – TTM	45.0	49.4	50.4	52.5	51.3
Accounts receivable turnover days (1) – TTM	3.2	3.6	4.0	4.5	4.8
Free Cash Flow ⁽²⁾ – TTM (RMB Billions)	27.2	27.7	25.8	35.6	19.0

⁽¹⁾ Refer to public disclosures for definitions of turnover days.

⁽²⁾ Free cash flow is defined as operating cash flow adding back or subtracting the impact JD Technology related credit products included in the operating cash flow, and less capital expenditures, net of proceeds from disposals of long-lived assets.

Superior Services through Nationwide Logistics Network





■ Cities with Asia No.1 smart industrial parks⁽⁴⁾

Provide best-in-class customer experience

- Map and data as of Mar 31, 2023.
- (2) Including floor area managed under JDL Open Warehouse Platform. The numbers also include warehouses managed by Deppon Logistics Co., Ltd.
 - The number also includes delivery personnel from Deppon Logistics Co., Ltd.
- (4) Starting from the interim results announcement for the six months ended June 30, 2022, JDL further adjusted and raised the classification standard for the Asia No.1 industrial parks, including but not limited to the GFA, the investment scale, and the level of automation.

